Stocks retreated further on Monday following the unexpected U.K. referendum result. (Dow -1.50%, NASDAQ -2.41%, S&P 500 -1.81%). Crude-oil futures fell 2.7% to \$46.33 a barrel, and gold futures edged up 0.2% to \$1,322.50 an ounce. Utilities outperformed, while materials trailed the broader market indices. Small-cap stocks declined: Russell 2000 (-3.36%). The VIX dropped 7.41% to 23.85. In economic news, the U.S. advance goods trade deficit widened to \$60.6 billion last month from \$57.5 billion in April. The Markit flash services Purchasing Managers' Index was unchanged at 51.3 in June. Lastly, the Dallas Fed Manufacturing Index came in at minus 18.3 this month compared to minus 20.8 in May.

CONVERGEX

Morning Markets Briefing

Market Commentary: June 28, 2016

A SNAPSHOT OF THE MARKETS THROUGH THE LENS OF CONVERGEX.

This presentation is not intended for retail clients.

Marijuana Store Survey and Industry Outlook Q2 2016

Summary: This report marks the 2-year anniversary of our quarterly survey on the legal recreational marijuana market in Colorado. We've picked up a couple more states since then, now covering prices and business developments in Washington and Oregon. We survey numerous stores' managers to track how a new market matures and how its cost structure and product mix evolves. Each state reported downward pressure in pricing, but has seen it steady over the past couple of months. An eighth of retail cannabis in Colorado sells for an average range of \$25 to \$45, but our contacts said they are running more sales of \$25 eighths during the week and \$20 on the weekends. In Washington, we reported the price of a gram dropped to \$10 three months ago; some contacts said it's now as low as \$8. A gram sells for about \$10 to \$15 in Oregon as well. Foot traffic is starting to pick up as we carry forward into summer, as the industry benefits from tourism. As for sales, Colorado stores brought in \$69.4 million during April, setting a monthly record; sales total \$242 million this year thru April. Washington stores garnered \$229.6 million in revenue, and Oregon stores have sold nearly \$60 million. Expect Oregon's figure to jump in the months ahead, as stores can now sell edibles/concentrates/extracts as of this month. Bottom line, Colorado and Washington posted double digit growth in sales relative to 2015 every month of this year. Make no mistake, this is a fast growing industry with massive upside potential with as many as nine states possibly voting on marijuana-related measures this fall. Including California...

Note from Nick: We can't be "All Brexit, all the time" so today we bring to you Jessica's quarterly note on the state of the U.S. marijuana business. Simply put, it is going gangbusters. Read on for the details...

As of July 1st, you can't buy one of retail marijuana stores' top selling products in Colorado: gummy bears. Or gummy worms or chewy candies in the shape of animals or fruits for that matter. Governor Hickenlooper recently signed a bill into law that bans marijuana-infused edibles in shapes attractive to children.

We've conducted a quarterly survey on the recreational marijuana industry in Colorado for two years now, and one of our main contacts said gummies outsell all his store's other products. He doesn't see this change as "too big of a deal," however, as

Market Commentary – Pages 1 – 4, Equities/Conferences and Earnings – Page 5, Fixed Income – Page 6, Exchange-Traded Funds/Indexes – Page 7, International Markets – Page 8, Recommended Online Readings – Page 9

CONVERGEX

vendors can make gummies that aren't in kid friendly shapes. So how are cannabusinesses faring in Colorado these days? Here's a breakdown of our usual price/units/product mix analysis:

- **#1 Price:** Stores can still sell an ounce of recreational cannabis for an average range of \$150 to \$350, and an eighth for \$25 to \$45. Our contacts said they continue to experience price drops, however, due to more competition and as bigger companies put pressure on smaller stores by cutting prices. Some respondents said the lowest they've seen larger players reduce the price of an ounce was to \$100. Most stores run discounts, and our contacts said they have been selling more eighths for \$25 during the week, and even \$20 on the weekends. They don't forecast prices falling too much further. One store said a full price eighth is still \$40, but wouldn't be surprised if it declines to \$30 within the next six months or year.
- **#2 Units/Traffic:** The average transaction size has dropped slightly to about \$40 to \$50 dollars from \$50 to \$60. One store has successfully brought transaction sizes back up by prepackaging flower in eighths for some strains, rather than just half eighths to encourage customers to buy in larger quantities. Around 150 to 350 customers still visit our contacts' stores each day, although some report there was greater foot traffic six months ago than the past three. This has to do with the time of year, as stores are busiest during the winter and summer since tourists make up about 50% of their customer base. One store even said the trend is moving towards more tourists, speculating that a greater number of locals may have decided to grow their own. All in all, respondents expect a bump in customers as students come back from college.

Stores are also gearing up for July 4th by planning some specials like a buy one edible get another half off sale. Our contacts typically experience an uptick in sales around holidays. July 4th falls on a Monday, so they expect customers to stock up on the prior Friday and Saturday. The biggest day of the year is always on April 20th, the so-called national holiday for marijuana. One of the largest festivals for the day relocated to California this year, but it didn't stop stores from besting last year's sales figures. Dispensaries were eager to beat last year's comp and they did. Not only did our contacts say they outpaced sales from the previous year, but MarketWatch reported retail sales jumped 53% year over year to \$7.3 million on April 20th according to BDS Analytics. Another plus, our contacts said they have been better prepared to deal with such high volumes due to learning from their experiences last year.

#3 – Mix: Our contacts still report a 50/50 split between flower and edibles/concentrates/accessories. They said numerous vendors continue to ask them to try out new products like concentrates or cartridges. The influx of vendors also puts downward pressure on wholesale prices, which contributes to lower prices at their stores. Overall, concentrates and cartridges are still the hottest products growing in popularity due to their discretion and ease of use.

In short, we'll let the numbers do the talking on the success of the marijuana industry in Colorado. Stores brought in \$69.4 million from recreational sales just in April, based on tax data from the Colorado Department of Revenue. That's up 58.2% y/y and marks a monthly sales record since stores first started selling retail cannabis in January 2014. Dispensaries have already generated \$242 million in retail sales from January thru April (latest available data), almost half the sales garnered in 2015 (\$575.8 million) in just the first four months of this year.

So how are the economic and business developments shaping up in Washington and Oregon? Here's the scoop:

• Prices in Washington and Oregon abated slightly, down to an average range of \$25 to \$50 for an eighth from \$25 to

CONVERGEX

\$60 three months ago. Prices continued to contract especially for grams. A gram of recreational cannabis sells for an average of \$10 to \$15, but some stores said it now sells for as low as \$8. One Washington contact said "it used to be a \$10 gram market," but over the past three months it's now "an \$8 a gram market." He also said his store is reluctant to raise prices due to the hefty sales tax of 37% on recreational cannabis. These stores run daily and weekly discounts just like in Colorado, such as "take \$4.20 off an $1/8^{th}$ or more of the strain of the day!"

In regards to Washington, medical growers and stores are not currently licensed or regulated, unlike the retail market. They will merge on July 1st, in which only recreational stores licensed under I-502 can remain in operation. Those who want products intended for medical use can buy them at retail stores that are medically endorsed. The Washington State Liquor and Cannabis Board (WSLCB) raised the retail store cap of 334 to 556 for the merger, but medical marijuana stores that don't receive a license will have to shut down. Our contacts are generally happy about the merger as they are licensed and would appreciate more defined regulations. We asked the WSLCB what this would mean for prices. They said prices would likely continue to drop as there will still be plenty of licensed stores in operation and more will open; licensed stores will continue to compete against each other with their retail products as opposed to the medicinal products sold by unlicensed stores.

- Average transaction sizes for both states are similar to Colorado at about \$45. The number of daily customers is also similar at around 200 on average, although we received a wide range of answers all the way up to as many as 600 per day; many contacts also noted increases in foot traffic over the past month likely due to the time of year. In terms of 420 for Washington, one store manager said it was a "madhouse" and "absolutely crazy." MarketWatch reported impressive figures compared to last year just like Colorado, as the state doubled the amount of sales on April 20th to \$5.5 million according to Headset. They're also getting ready for July 4th. Now it's about beating 2015's comps during this year's holidays. There will be plenty of specials consequently, like a gram of retail cannabis for just \$5 or pre rolls for \$3. In Oregon, one contact expects a successful weekend for the 4th of July because her community's payday is on that Friday.
- Washington stores' product mix is similar to Colorado in terms of selling about 50% flower and 50% edibles/concentrates. Our contacts said popular products include vape pens and pre rolls. While medical stores in Oregon have been able to sell flower since last fall (recreational stores don't open until later this year), they haven't been able to sell recreational edibles and extracts until this month. These new options have increased sales at our contacts stores across the board. With that said, some respondents noted the potency is too low. While one dose of cannabis-infused edible can have up to 15 milligrams of THC, the state wants to bring that figure down to 5 milligrams which is half of what's allowed in Colorado. Washington received tourists from Oregon before it could sell edibles, but given the low potency in that state our Washington contacts said they still get customers from Oregon. One Oregon store manager even said he's seen customers walk out of his store and complain that's not what they were looking for in terms of edibles. For Oregon stores, however, they're just thrilled they can sell recreational marijuana with one contact claiming it was "life-saving in terms of business sustainability." The ability to sell edibles is still an added bonus.

Sales at Washington retail marijuana stores are growing at an impressive clip, even though they are outpaced by their Colorado counterparts. So far this year thru May, they've brought in \$229.6 million compared to \$357.6 million last year, according to

CONVERGEX

data provided by WSLCB. Here are the numbers for each month: January (\$39.6 million, +202% y/y), February (\$42.3 million, +163% y/y), March (\$46.7 million, +119% y/y), April (\$49.1 million, +97% y/y), and May (\$51.9 million, +71% y/y).

As for Oregon, the state's Department of Revenue said it received \$14.9 million in recreational tax payments as of May 30th. Only 57% of the 319 dispensaries in Oregon that have made at least one monthly tax payment have filed a quarterly tax return, however. With a tax rate of 25%, that suggests retail stores gained almost \$60 million in revenue during the first five months of this year. It also implies stores have been bringing in about \$12 million on average each month. By comparison, Colorado stores received \$90.2 million and sales averaged about \$18 million per month during the first five months it was sold legally. Nevertheless, Oregon's figures will likely increase when recreational stores open later this year and now that they can sell edibles, concentrates, and extracts.

Even with money flowing in, the legal marijuana industry has its fair share of challenges. Regulations on products, packaging, and potency limits, for example, keep changing and are continually up for debate. These states still have a lot to figure out as the industry is still in its infancy, which gives stores a level of uncertainty. One of the most pressing issues is that the drug is still illegal on a federal level, making banks largely inaccessible to store operators. One store manager said he would love to accept debit and credit cards, but only makes cash transaction to avoid any complications and puts ATMs in all of his stores. Currently, marijuana is a Schedule I narcotic, but the U.S. Drug Enforcement Agency could reschedule the drug to allow medical use with a prescription or deschedule it to allow recreational use. Some reports suggest the DEA may reclassify the drug this summer. We'll keep you posted.

This fall's elections could put pressure on the DEA. There are as many as nine states in which people will potentially vote on cannabis measures this fall, most likely including California as it secured the necessary number of signatures to put the Adult Use of Marijuana Act on the ballot. Despite the possibility of losing some tourist activity, store managers across Colorado, Washington, and Oregon hope the ballot in California passes this fall. One contact said "every state that checks off another going recreational is a win" in his book and that it's another in line until they get them all. They also said California already has the infrastructure in place since medical marijuana is legal.

In short, continue paying attention to this fast growing industry and we'll keep you updated. If California legalizes recreational marijuana in the fall, it will likely produce a domino effect. And now voters and states can see the benefits from the ongoing successful case studies we laid out in this note. In the words of Donald Trump – also likely on the ballot in November – "It's gonna be huge."

Source:

http://www.marketwatch.com/story/marijuana-sales-on-420-hit-record-highs-2016-06-14

CONVERGEX

U.S. EQUITIES

American Express Co (-3.98%) and JPMorgan Chase & Co (-3.34%) weighed on the Dow Jones Industrial Average (-1.50%); the S&P 500 and NASDAQ fell 1.81% and 2.41%. Medtronic PLC (-1.06%) will purchase HeartWare International Inc (+92.76%) for \$1.1 billion in cash. Dick's Sporting Goods Inc (-2.98%) submitted a bid for 17 Sports Authority stores. The Financial Times said Intel Corp (-2.63%) is considering selling its cybersecurity business.

Important Earnings Today (with Estimates)

CCL: \$0.39NKE: \$0.48IHS: 1.48FDS: \$1.61

Source: Yahoo Finance

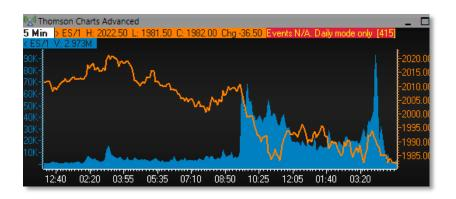
Important Conferences/Corporate Meetings Today:
CFA Institute Des Moines Insurance Conference – Des Moines
Goldman Sachs European Business Services Conference – London
JPMorgan Inaugural Energy Conference – London
Stephens Texas Bank Field Trip – Dallas
Three Part Advisors East Coast IDEAS Investor Conference – Boston
UBS EMEA One-on-One Conference – London

Prior Day ES/1 (High - 2060.00; Low - 1999.00; Close - 2018.50):

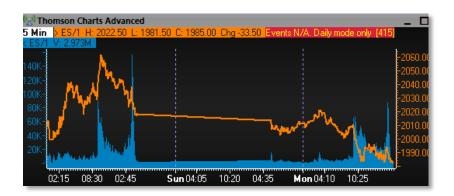


S&P Futures

One Day (High - 2022.50; Low - 1981.50):



Three Day (High - 2060.00; Low - 1981.50):



Source: Thomson Reuters

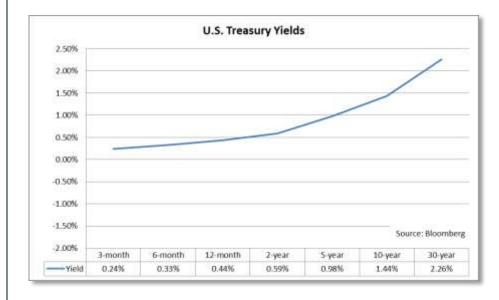
CONVERGEX

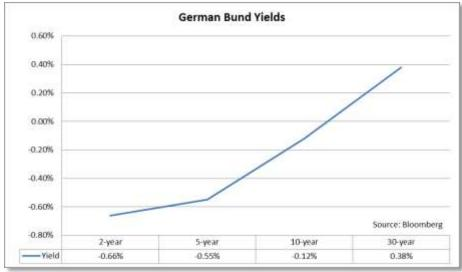
FIXED INCOME

Treasuries gained on Monday after Standard & Poor's lowered the U.K.'s credit rating by two notches to AA from AAA. Yields fell as demand for safe-haven assets continued to increase amid concerns about Britain's exit from the European Union. The 30-year Treasury yield declined to 2.26%, and the 10-year and 5-year yields dropped to 1.44% and 0.98% respectively.

Today's Important Economic Indicators/Events (with consensus estimates):

- Final Q1 GDP (8:30am EST): 1.0%/0.8%
- Corporate Profits (8:30am EST)
- S&P Case-Shiller HPI m/m (9:00am EST): 0.6%/0.9%
- Consumer Confidence (10:00am EST): 93.3/92.6
- Richmond Fed Manufacturing Index (10:00am EST)





Nicholas Colas (Chief Market Strategist): 212.448.6095 | ncolas@convergex.com

Jessica Rabe: 212.448.6085 | jrabe@convergex.com

ETF Desk: 212.468.8405 | ETF@convergex.com

Affiliate, Convergex Execution Solutions LLC. Member FINRA/SIPC.

CONVERGEX

Exchange-Traded Funds/Indexes

Prior Day Peformance of Largest ETFs by Assets							S&P 500	Sector ETFs			'
Name		r Category	Prior Day Return	Sector	Ticker	1-Day Perf		Sector	Ticker	1-Day Perf	YTD Perf
SPDRs	SPY	Large Blend	-1.74%	Energy	XLE	-3.20%	7.16%	Telecomm	IYZ	-1.98%	8.48%
SPDR Gold Shares	GLD	N/A	0.53%	Health	XLV	-1.31%	-5.07%	Technology	XLK	-2.01%	-3.27%
iShares MSCI Emerging Markets Index	EEM	Diversified Emerging Mkts	-1.26%	Industrials	XLI	-2.35%	0.17%	Consumer Discretionary	XLY	-1.81%	-4.34%
iShares MSCI EAFE Index	EFA	Foreign Large Blend	-1.92%	Utilities	XLU	0.83%	17.91%	Financials	XLF	-2.85%	-9.99%
iShares S&P 500 Index	IVV	Large Blend	-1.89%	Consumer Staples	XLP	-0.23%	4.95%	Materials	XLB	-3.37%	2.42%
Emerging Markets	VWO	Emerging Markets	-0.75%								
PowerShares QQQ	QQQ	Large Growth	-1.33%								
Barclays TIPS Bond Fund	TIP	Fixed Income	0.10%	Currency	Ticker	1-Day Perf	YTD Perf	Currency	Ticker	1-Day Perf	YTD Perf
Total Stock Market ETF	VTI	Large Blend	-1.20%	Australian Dollar	FXA	-1.59%	0.77%	Japanese Yen	FXY	0.15%	17.46%
iBoxx Investment Grade Corporate Bond Fund	LQD	Fixed Income	0.07%	British Pound Sterling	FXB	-3.05%	-10.46%	Swiss Franc	FXF	-0.80%	1.71%
				Canadian Dollar	FXC	-0.54%	5.73%	USD Index Bearish	UDN	-0.82%	1.91%
Prior Da	ау Тор	Volume ETFs		Euro	FXE	-0.57%	0.97%	USD Index Bullish	UUP	0.85%	-2.57%
Name	Ticker	r Category	Shares Traded								
SPDR® S&P 500 ETF	SPY	Large Blend	246,686,960								
iPath® S&P 500 VIX ST Futures™ ETN	VXX	Volatility	173,332,290	VI	X ETNs			Fixed I	ncome E	TFs	
VelocityShares Daily 2x VIX ST ETN	TVIX	Volatility	127,182,098	Name	Ticker	1-Day Perf	YTD Perf	Bonds	Ticker	1-Day Perf	YTD Perf
Financial Select Sector SPDR® ETF	XLF	Financial	117,423,848	iPath S&P 500 VIX	VXX	-0.65%	-16.37%	Aggregate	AGG	0.42%	4.00%
ProShares Ultra VIX Short-Term Futures	UVXY	Volatility	108,065,841	Short-Term Futures ETN				Investment Grade	LQD	0.42%	6.73%
iShares MSCI Emerging Markets	EEM	Diversified Emerging Mkts	102,653,705					High Yield	HYG	-1.44%	1.82%
Market Vectors® Gold Miners ETF	GDX	Equity Precious Metals	79,026,865	iPath S&P 500 VIX	VXZ	1.76%	4.04%	1-3 Year Treasuries	SHY	0.09%	1.09%
iShares MSCI Japan	EWJ	Japan Stock	75,266,003	Mid-Term Futures ETN				7-10 Year Treasuries	IEF	0.86%	7.19%
VelocityShares Daily Inverse VIX ST ETN	XIV	Volatility	65,019,538					20+ Year Treasuries	TLT	2.50%	15.42%
iShares Russell 2000	IWM	Small Blend	59,486,212								
Prior D	Additional ETFs										
Prior Day Top Performers Name Ticker Category			Shares Traded	ETF	Ticker	1-Day Perf	YTD Perf	ETF	Ticker	1-Day Perf	YTD Perf
Direxion Daily Regional Bnks Bear 3X ETF		V Trading-Inverse Equity	17.82%	Gold	GLD	0.53%	24.86%	Crude Oil	USO	-1.84%	1.73%
Direxion Dly S&P Oil&Gs Ex&Prd Br 3X ETF		Trading-Inverse Equity	15.94%	Silver	SLV	-0.12%	27.90%	EAFE Index	EFA	-1.92%	-10.37%
iPath® Pure Beta Energy ETN		Commodities Energy	15.33%	Natural Gas	UNG	2.64%	-5.77%	Emerging Markets	EEM	-1.26%	0.12%
Direxion Daily S&P Biotech Bear 3X ETF		Trading-Inverse Equity	12.80%					SPDRs	SPY	-1.74%	-2.09%
Direxion Daily Nat Gas RItd Bear 3X ETF		Trading-Inverse Equity	12.08%								
Direxion Daily Semicondct Bear 3X ETF	SOXS	0 1 3	11.66%								
DB Base Metals Short ETN	BOS		9.92%								
Direxion Daily Small Cap Bear 3X ETF	TZA	Trading-Inverse Equity	9.80%								
Direxion Daily Hmbldrs&SupIs Bear 3X ETF	CLAW	0 1 3	9.72%								
DB Commodity Double Long ETN	DYY	0 1 3	9.27%								
- 											ļ
Major Index Changes:											

ETFs in the News: Safety ETF Plays Rally On Brexit Concerns

CONVERGEX

International Market Summary

Asian Markets

Asian markets mostly rose on Monday after falling sharply on Friday following the U.K.'s vote to leave the European Union. (Nikkei +2.39%, HSI -0.16%, ASX 200 +0.47%). In China, the Shanghai Composite Index and Shenzhen Composite Index climbed 1.45% and 2.43% respectively. In Hong Kong, Bank of China added 1.01% and HSBC Holdings lost 2.09%. Property shares mostly fell: Henderson Land Development Co Ltd (+0.12%), China Vanke Co Ltd (-3.83%), and China Resources Land Ltd (-0.12%).

In Japan, Prime Minister Shinzo Abe said he told Finance Minister Taro Aso to watch currency markets and take necessary steps at an emergency meeting between the government and Bank of Japan. Auto stocks were mixed: Toyota Motor Corp (-1.70%), Honda Motor Co Ltd (+0.53%), and Nissan Motor Co Ltd (-2.53%). Technology shares followed suit: Sony Corp (+0.23%), Toshiba Corp (+0.34%), Sharp Corp (-14.41%), and Panasonic Corp (-1.14%). Bank shares dropped: Mitsubishi UFJ Financial Group Inc (-3.00%), Sumitomo Mitsui Financial Group (-1.75%), and Mizuho Financial Group Inc (-2.42%).

In Australia, mining shares gained: Fortescue Metals Group Ltd (+7.95%), Newcrest Mining Ltd (+2.72%), BHP Billiton Ltd (+3.08%), and Rio Tinto Ltd (+2.90%). Bank shares ended mixed: Westpac Banking Corp (+0.14%), Commonwealth Bank of Australia (+0.32%), ANZ Bank (-0.73%), and National Australia Bank Ltd (-0.41%).

Important Economic Indicators/Events (with Consensus estimates):

Japan

Retail Trade y/y (7:50pm EST): -1.6%/-0.9%

Australia

HIA New Home Sales m/m (1:00pm EST): -/-4.7%

European Markets

European markets continued to decline on Monday as a slew of banks downgraded U.K. shares. (FTSE -2.55%, DAX - 3.02%, CAC 40 -2.97%). In Germany, Deutsche Bank slumped 6.17% after Citigroup lowered its price target for the stock. Commerzbank lost 5.24%. Goldman Sachs reduced its European car sales and production projections, weighing on auto shares: Volkswagen (-7.13%), BMW (-4.35%), and Daimler (-3.07%). In France, bank shares dropped: BNP Paribas (-6.32%), Credit Agricole (-5.97%), and Societe Generale (-8.39%).

In the U.K., the pound declined to a 31-year low against the dollar. Citigroup lowered its price targets for EastJet PLC (-22.31%) and Ryanair Holdings PLC (-13.90%). Goldman Sachs cut its price target for International Airlines Group (-15.92%). Foxtons Group PLC (-22.59%) issued a profit warning. Bank shares finished lower: HSBC Holdings PLC (-2.22%), Barclays PLC (-17.35%), Lloyds Banking Group PLC (-10.26%), and Royal Bank of Scotland Group PLC (-15.10%). Energy shares were mixed: BP PLC (+0.33%), Royal Dutch Shell PLC (+2.07%), and Tullow Oil (-6.00%). Mining shares mostly fell: Anglo American PLC (-4.42%), BHP Billiton (-1.68%), and Rio Tinto PLC (+0.39%).

Important Economic Indicators/Events (with Consensus estimates):

Germany

Import Price Index y/y (2:00am EST): -5.8%/-6.6%



Additional Reading (Online Blog and News Stories)

(Please click on the titles below to view the links)

BuzzFeed

Can You Guess The Modern-Day Pop Song Based On Its First Line?

Zero Hedge

Potential outcome from Brexit: JPMorgan Lays Out "The Worst Case"

Why helicopter money is now more likely: <u>Deutsche Bank: "There's No Escaping The Fact That This Is A Class War"</u>

Goldman Cuts Its Government Bond Yield Forecasts

FT Alphaville

Citi on possible scenarios for renegotiating passport rights: Nice Banking Passport You Had There...

On The Non-Viability Of An Independent Scotland Staying In The Sterling Zone

A Wealth Of Common Sense

Historical relationship between European and U.S. stock market returns: Taking Stock of European Equities

The Reformed Broker

Josh Brown on portfolios: Positioning Vs Construction

CONVERGEX

GENERAL DISCLOSURES

This presentation discusses general market activity, industry or sector trends, or other broad-based economic, market or political conditions. It is provided for general informational purposes only and should not be relied on for any other purpose. It is not, and is not intended to be, research, a recommendation or investment advice, as it does not constitute substantive research or analysis, not an offer to sell or the solicitation of offers to buy any Convergex Execution Solutions LLC ("Convergex") product or service in any jurisdiction. It does not take into account the particular investment objectives, restrictions, tax and financial situations or other needs of any specific client or potential client. In addition, the information is not intended to provide sufficient basis on which to make an investment decision. Please consult with your financial and other advisors before buying or selling any securities or other assets. This presentation is for qualified investors and NOT for retail investors.

Please be advised that options carry a high level of risk and are not suitable for all investors. To receive a copy of the Options Disclosure Document please contact the Convergex Compliance Department at (800) 367-8998.

The opinions and information herein are current only as of the date appearing on the cover. Convergex has no obligation to provide any updates or changes to such opinions or information. The economic and market assumptions and forecasts are subject to high levels of uncertainty that may affect actual performance. Such assumptions and forecasts may prove untrue or inaccurate and should be viewed as merely representative of a broad range of possibilities. They are subject to significant revision and may change materially as market, economic, political and other conditions change.

Past performance is not indicative of future results, which may vary significantly. The value of investments and the income derived from investments can go down as well as up. Future returns are not guaranteed, and a loss of principal may occur. The information and statements provided herein do not provide any assurance or guarantee as to returns that may be realized from investments in any securities or other assets. This material does not purport to contain all of the information that an interested party may desire and, in fact, provides only a limited view of a particular market.

The opinions expressed in this presentation are those of various authors, and do not necessarily represent the opinions of Convergex or its affiliates. This material has been prepared by Convergex and is not a product, nor does it express the views of other departments or divisions of Convergex Group, LLC and its affiliates.

Convergex is an agency-focused global brokerage and trading related services provider. In the U.S., Convergex offers products and services through Convergex Execution Solutions LLC (member NYSE/FINRA/NFA/SIPC); Westminster Research Associates LLC (member FINRA/SIPC); and Convergex Solutions LLC, of which Connex, Jaywalk and LDB are divisions. In London, Convergex operates through Convergex Limited, which is incorporated in England and Wales (registered with company number 06262150). Convergex Limited is authorized and regulated by the Financial Conduct Authority (FCA) of the United Kingdom.

Convergex provides brokerage services primarily on an agency basis, but may operate in a riskless principal and/or net trading capacity, and in connection with certain ETF or ADR transactions, may act as principal or engage in hedging strategies. Convergex does not engage in market making or investment banking activities, other than as a selling group member.

The material, data and information (collectively "Convergex Information") that is available from Convergex is intended for institutional investor use only; is for informational purposes only; is subject to change at any time; is not intended to provide tax, legal or investment advice; and does not constitute a solicitation or offer to purchase or sell securities. Convergex Information is believed to be reliable, but Convergex does not warrant its completeness or accuracy and Convergex assumes no duty to update such information. Clients should read their account agreement(s) and documentation with Convergex carefully as those documents contain important information and disclosures about the products or services covered thereby. Convergex is not responsible for third-party information or services, including market data from the exchanges. (Rev. 4/1/15)